

## **Polarized Neutrons JRA**

Alexander loffe

Jülich Centre for Neutron Science - Outstation Garching IFF, Forschungszentrum Jülich, Germany

> JRA presentations General Assembly Villigen, CH 2009, March 31

# Polarized Neutrons JRA

Partners:

OME

LLB CEA-LLB Sacley
 TUW Technical University - Atominstitut Wien
 TUD Technical University Delft
 TUM Technical University München – FRM II
 DTU Denmark Technical University
 PNPI St.Petersburg Nuclear Physics Institute
 FZJ Forschungszentrum Jülich - JCNS

Observers: ISIS, SNS, ANSTO, ILL, HZB, RWTH Aachen, Hinchu University Taiwan, J-PARC, JAERI, ...

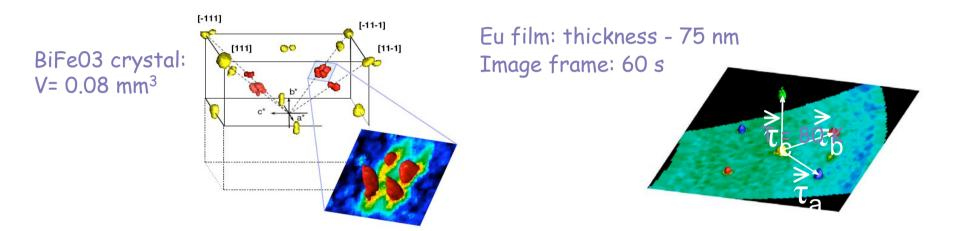


## **Objectives**

1. To develop and to make commonly available the wide-angle polarization analysis for neutron diffraction/spectroscopy.



Large solid angle detectors require <u>large solid angle neutron polarimetry</u> - simultaneous data acquisition over a wide Q-range (IN5, IN6, TOF-TOF, ISIS spectrometers)



- > an enormous gain in the efficiency of neutron polarimetric experiments
- > new horizons for detailed understanding of the mechanisms involved in:
  - mutiferroic compounds,
  - photo induced magnets
  - molecular magnets,

• magnetic nanostructures,

LLB, FZJ, DTU, PNPI

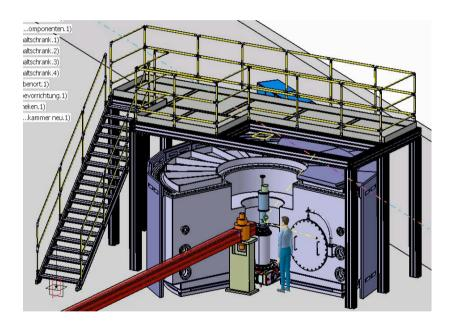
- spin electronics
- new superconductors
- the forefront of condensed matter research!

# The wide-angle polarization analysis for neutron diffraction and spectroscopy

# LLB: Super-6T2 diffractometer with a wide-angle analyzer:



Angular coverage ~20x20°: supermirror radial polarizing bender or He3 spin filter? JCNS thermal neutron spectrometer TOPAS (E<150meV):



Angular coverage ~40x240°: No choice, only 3He!



#### Neutron spin filters in a closed vicinity of magnets:

A bad environment for the polarized <sup>3</sup>He because of the induced magnetic field inhomogeneities (result in the lower life time)

#### Solutions:

- adaptive magnetic systems for field corrections
- on-beam optical pumping to compensate for quicker relaxation

A possible prototype: in-situ system built at ILL and tested at ISIS under NMI3 FP6 collaboration.





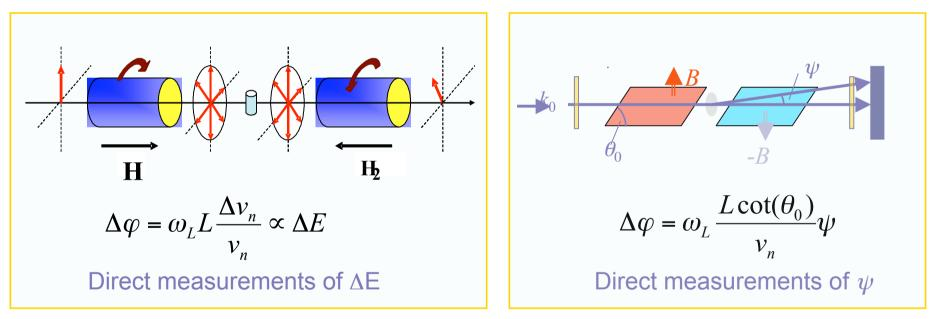
## **Objectives**

- 1. To develop and to make commonly available the wide-angle polarization analysis for neutron diffraction/spectroscopy.
- 2. To extend possibilities of methods of Larmor labelling towards higher energy and momentum resolution.

# Larmor labeling: towards higher energy and momentum resolution.

The Larmor labelling of individual neutrons allows the development of "unusual" neutron scattering techniques.

Larmor clocks: go forward before and go back after the sample.



An extremely high energy (momentum) resolution that is not possible in conventional neutron spectroscopy (diffraction) because of intolerable intensity losses, become achievable.

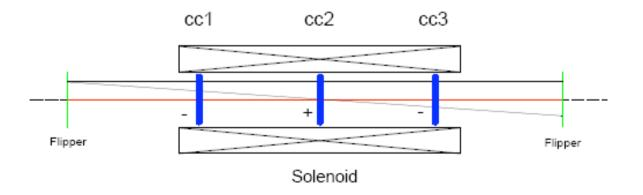
# Larmor labeling: towards higher energy and momentum resolution.

However, to achieve such high resolution one should equalize the magnetic field integral in the precession area up to  $10^{-6}$ .  $\Rightarrow$  correction elements

Example:

A very high resolution NSE instruments -

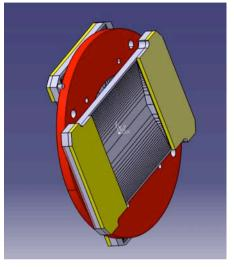
the achievable neutron spin-echo time beyond 1  $\mu$ s.





## **Correction elements**

"Phythargoras coils"  $\Delta J = A x^2 + A y^2 = A r^2$ (B. Farago, G. Kali, FP6 NMI3)



#### used at IN15 (ILL) and J-NSE (JCNS)


Requirements to correction elements:

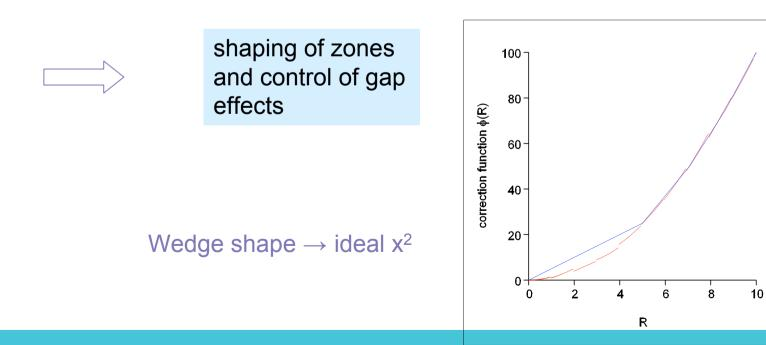
- 1. High accuracy of correction (10<sup>-3</sup>)
- 2. Good neutron transmission/low scattering
- 3. Large effect=high current density

## **Correction elements**

#### Development tasks:

- better approach to true r<sup>2</sup>
- better transmission
- larger area (effect ~ n \* l )

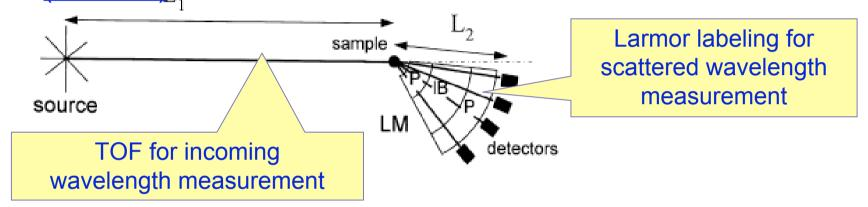




## Larmor labeling for inelastic neutron scattering

TUD, FZJ

Combination of time-of-flight and Larmor beam modulation (TOFLAR)



<u>No monochromatization</u> of neither incoming nor scattered beam: the incoming wavelength is calculated from the TOF and Larmor results

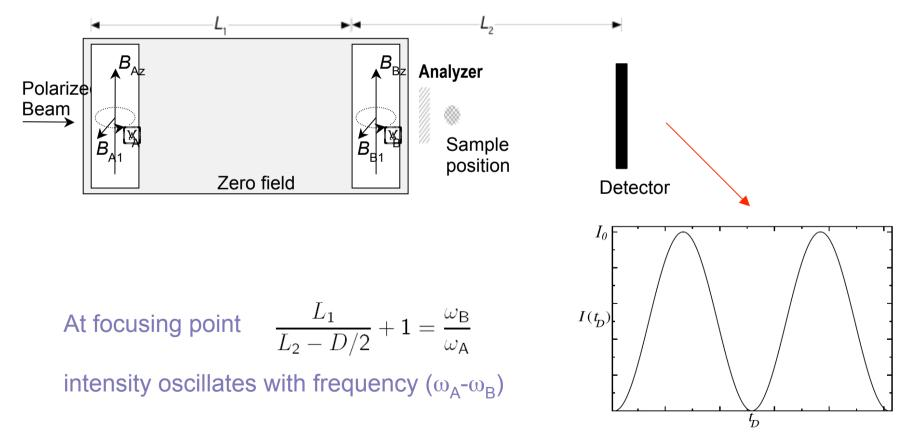
- a very significant flux gain
- large Q, ω range
- very flexible energy resolution

Combination with Mieze will be also investigated



**MIEZE technique:** two RF flippers operating at different frequencies; the polarization analyser <u>before</u> the sample

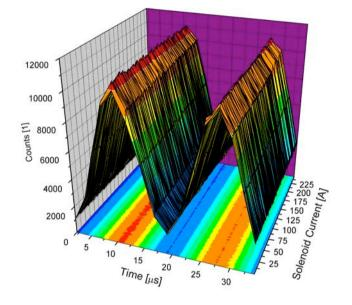
NSE type measurements in magnetic fields and complicated sample environments.



# SANS and reflectometry with MIEZE

Simultaneous operation of a magnetic sample environment and a spin-echo method without signal loss.

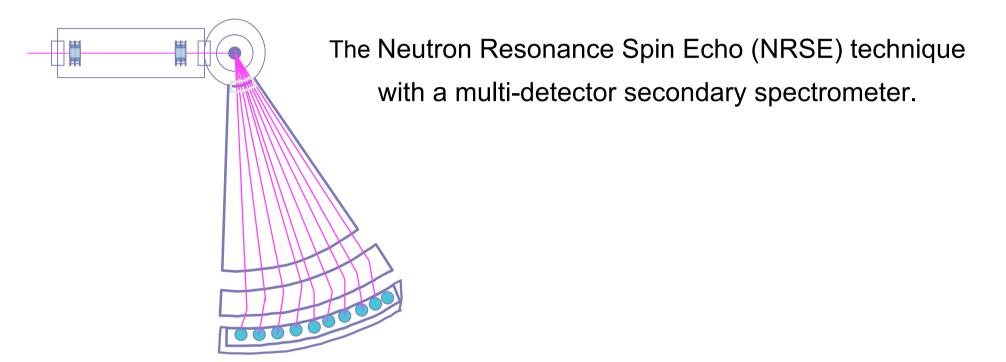




⇒ NSE type measurements in magnetic fields and complicated sample environments.
We will combine the MIEZE principle with the SANS and reflectometry:

⇒ inelastic and spatially resolved inelastic measurements at very small momentum transfer.
FZJ, TUD, TUM

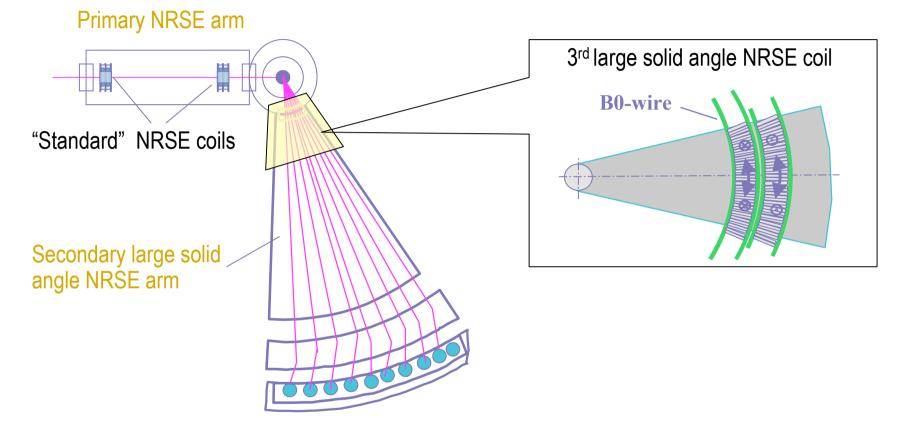




We will develop large solid angle NRSE coils allowing for the parallel data acquisition in a wide Q-range and thus resulting in a tremendous gain in the data acquisition rate.

TUM, LLB, DTU





Two alternatives for the 4<sup>th</sup> flipper:

- NRSE: new compact NRSE coils, fixed next to each other
- MIEZE II-principle: without  $4^{th}$  NRSE coil  $\Rightarrow$ only short conical shielding needed



- Ultra-Small-Angle Polarized Neutron Scattering (USANSPOL)
- Development of an ultra-flexible neutron magnetic resonator

Drabkin-type neutron magnetic resonator allowing for an almost instantaneous variation of key parameters, as incident and final neutron energy, spectral width of incoming beam, energy resolution, etc. by purely electronic means.

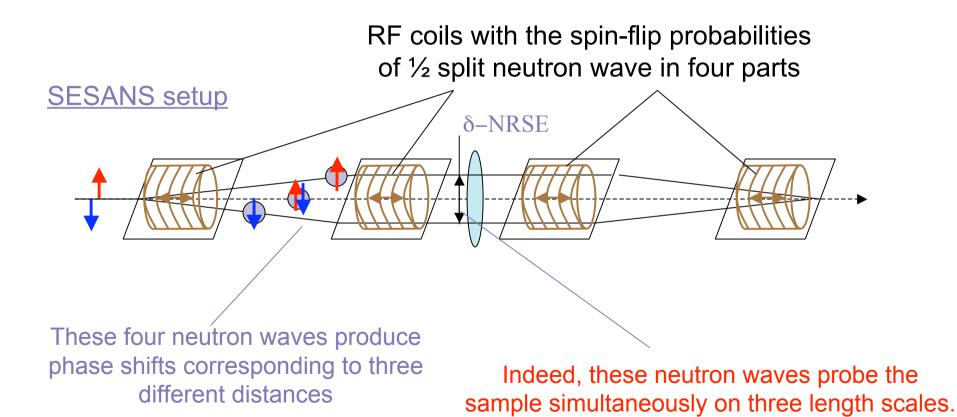
 Polarized neutron technique for measurements of three/many point correlation functions

Development of the principle of the method for measurements of the three-point correlation function (CF).

#### ATI, FZJ, TUD, PNPI



#### Measurements of three/many point correlation functions





### **Objectives**

- I. To develop and to make commonly available the wide-angle polarization analysis for neutron diffraction/spectroscopy.
- 2. To extend possibilities of methods of Larmor labelling towards higher energy and momentum resolution.

3. To broad the user base of polarized neutron scattering by an extensive education and training program.
 We will continue the proven to be successful practice of the organization schools and workshops on polarized neutron scattering