



GeNF – GKSS Forschungszentrum

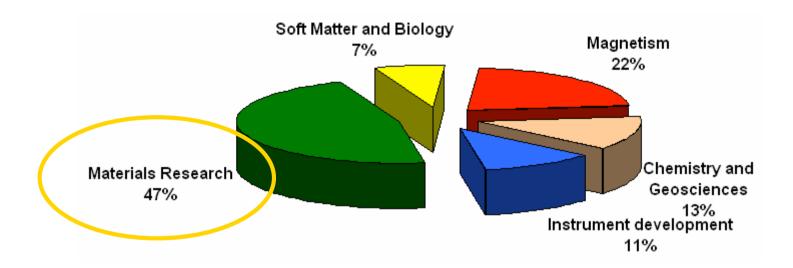
ACCESS Activity presentation by Regine Willumeit General Assembly in Villigen, CH March 31, 2009

4/14/09 © 2004 NMI3





GeNF Geesthacht – 2008



User support is one important part of the GeNF mission





Your place in Europe

Statistics on user frequentation / outcome in terms of publications

	days	User	Prop.	papers	others	women	new
			#	#	#	%	%
2004	195	16	14	11	15	43	50
2005	189	29	17	7	6	16	67
2006	170	30	19	11	6	39	38
2007/8	155	26	15	21	5	40	52
Total	709	101	65	50	32	35	52

4/14/09 © 2004 NMI3





Highlights GeNF Geesthacht

Precipitates in Steel

Model alloy of composition Fe-25 m% Co-15 m% Mo





high-temperature applications



Precipitation hardening by formation of intermetallic μ-phase (Fe,Co)₇Mo₆



New oven: 50s -> 500°C

in magnetic field (2 Tesla)



Time resolution: 30 s

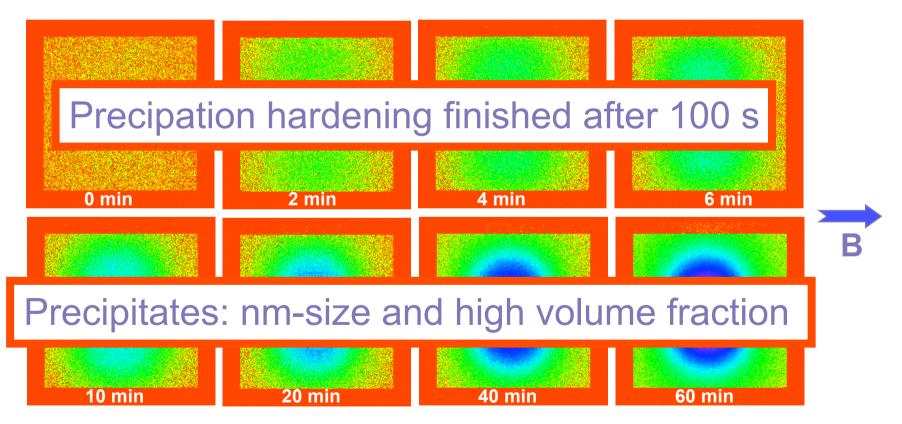
E. Eidenberger et al., BHM 153 (2008) 247-252





Highlights GeNF Geesthacht

Precipitates in Steel



E. Eidenberger et al., BHM 153 (2008) 247-252



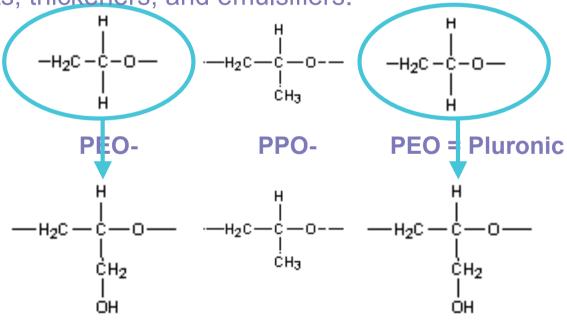


Highlights GeNF Geesthacht Structural Polymorphism of Triblock Polymer

Polyglycidol-Based Analogues to *Pluronic* Copolymers

Pluronic Copolymers: function as antifoaming agents, wetting agents,

dispersants, thickeners, and emulsifiers.



40->80 polyglycidol (PG)-

PPO- 68

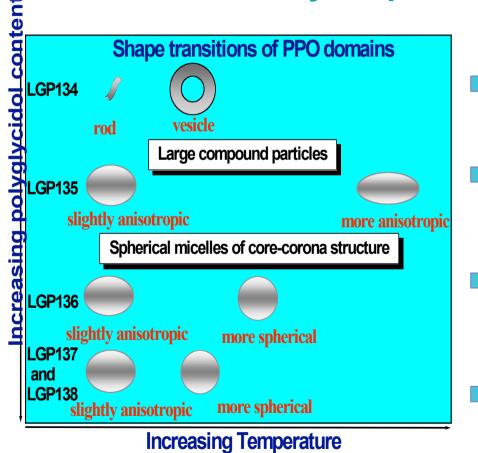
PG 40->80

S. Rangelov et al., Macromolecules 41 (2008) 8885-8894





Highlights GeNF Geesthacht Structural Polymorphism of Triblock Polymer



Perform different structures by variation of PG content

NEW: different hydrophobicity with temperature

New behaviour of aggregation number: has maximum!

better control of size of aggregates

S. Rangelov et al., Macromolecules 41 (2008) 8885-8894





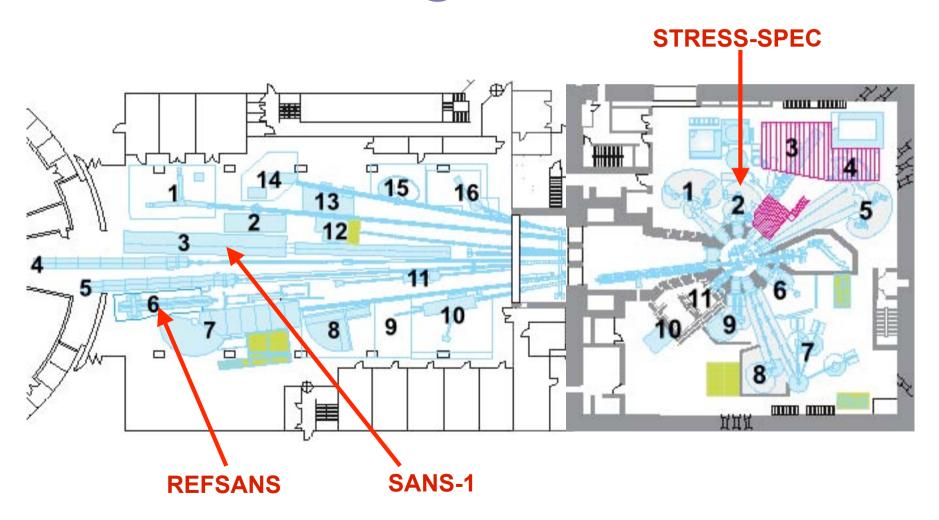
Strategy for the future

Shut down of FRG-1 in middle of 2010



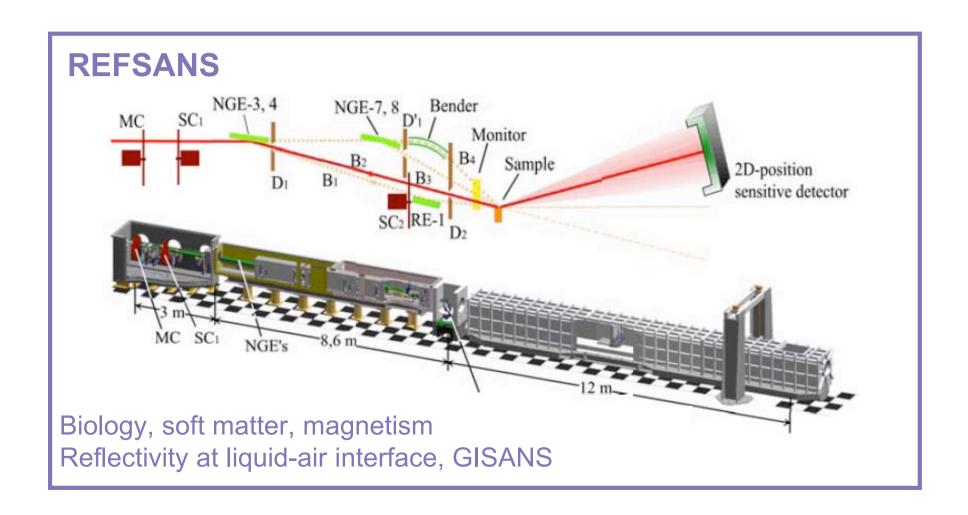


GKSS@ FRM-II













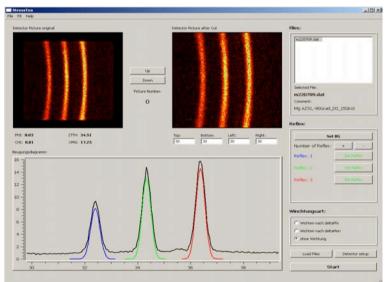
New sample manipulation by **robot** and laser tracker



Stress-Spec

"StressTex-Calculator":

fitting and correcting for three reflexes in a Mg specimen.







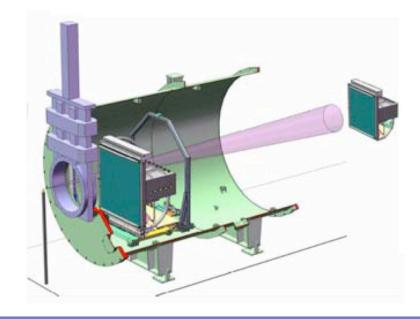


High time and spatial resolution for in situ studies Polarized neutrons with polarization analysis Time-of-flight SANS measurements













Strategy for the future

German Engineering Materials Science Center (GEMS) for Research with Photons and Neutrons

GEMS-P Photons at DESY

GEMS-N *Neutrons at FRM II*







Strategy for the future

Is there a possibility to reinforce the strength of your facility through a common strategy?

YES!

Optimised user support in the areas of sample environment, data analysis, sample preparation and characterisation for engineering materials.

Would a topical focus make sense?

YES: we already focus on Engineering Material Science!

Unique centre for engineering materials research with photons and neutrons Expertise of the Institute of Materials Research and worldwide collaborations

Your point of view regarding integration with other fields (eg photons)

YES: we already do it!

Complementary use of both probes (via integrated beamtime proposals)